KLIMAS Sp. z o.o. ul. W. Witosa 135/137 Kuźnica Kiedrzyńska 42-233 Mykanów

tel. +48 34 377 71 00, fax. +48 34 328 01 73 Infolinia: 801 477 477, www.wkret-met.com.pl



PRODUCT DATA SHEET – SMø6 and SMNø6

Section 1. PRODUCT DESCRIPTION

HAMMER DRIVE PLUG - SM/SMN

Hammer drive plug SM/SMN comprises a polyethylene or polyamide sleeve and a countersunk head screw made of electroplated coatings or non-electrolytically applied zinc flake coatings steel. It is designed for fixing of wood and wood-based members. Increased head diameter ensures much better holding power of the elements being installed, and countersunk section provides reliable installation and eliminates damage to the screw when driving.

Types of substrates on which hammer drive plug SM/SMN can be installed:

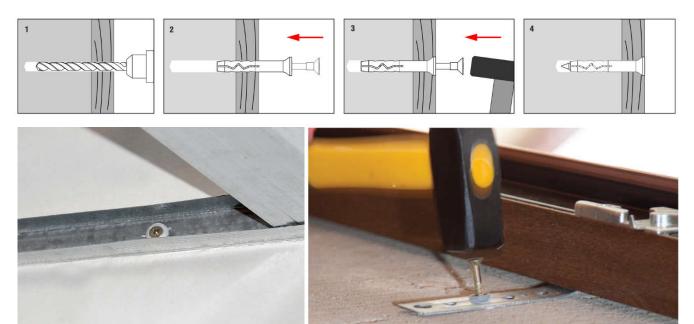
- Normal concrete (use category A)
- Solid masonry (use category B)
- Hollow or perforated masonry (use category C)
- Lightweight aggregate concrete (use category D)
- Autoclaved aerated concrete (use category E)



Hammer drive plugs hold European Technical Assessment: ETA-19/0156

Section 2. METHOD OF INSTALLATION

- 1. Original hammer drive plugs delivered by the manufacturer can be used only
- Before installation identify a substrate in which the plug will be installed and compare loads which the plug will carry to resistance values given in Product Data Sheet or European Technical Assessment
- Select an adequate length of the plug so that expansion zone is in the construction material of the wall (thickness of member being fixed matches max. usable length of the plug $-t_{fix}$)
- 4. Use proper method of drilling according to a substrate type (holes in masonry substrate made of autoclaved aerated concrete blocks should be drilled using a drill without impact)
- Diameter of drilled holes should match diameter of the plugs used 5.
- Drilled holes in substrates of solid materials should be deeper by min. 10mm compared to the plug anchorage depth 6.
- Clean the holes in solid materials of drillings with a back and forth motion of the drill at a reduced speed 7
- Then insert the plug into a drilled hole, and drive the screw until it completely penetrates the sleeve



KLIMAS Sp. z o.o. ul. W. Witosa 135/137 Kuźnica Kiedrzyńska 42-233 Mykanów

tel. +48 34 377 71 00, fax. +48 34 328 01 73 Infolinia: 801 477 477, www.wkret-met.com.pl

PRODUCT DATA SHEET - SMø6 and SMNø6



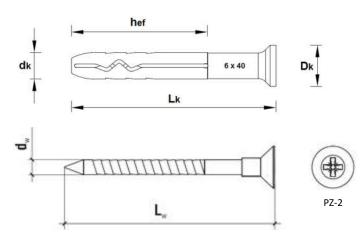
Section 3. TECHNICAL DATA

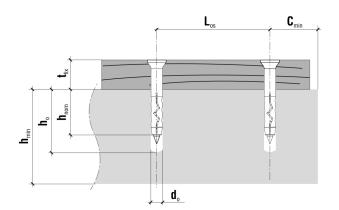
	Characteristic resistance [kN] / Design resistance [kN]										
Substrate type	Concrete C12/15 (use category A)	Concrete C16/20 ÷ C50/60 (use category A)	Clay bricks MZ (use category B)	Calcium silicate bricks KS (use category B)	Calcium silicate hollow blocks KSL (use category C)	Lightweight concrete blocks LAC (use category D)	Autoclaved concrete blocks AAC 2 (use category E)	Autoclaved concrete blocks AAC 7 (use category E)			
SMø6	0,40/0,20	0,60/0,30	0,60/0,30	0,60/0,30	0,30/0,15	0,25/0,12	0,10/0,05	0,10/0,05			
SMNø6	0,60/0,30	0,90/0,45	0,90/0,45	0,90/0,45	0,90/0,45	0,40/0,20	0,20/0,10	0,30/0,15			

Partial safety factor for anchor resistance $\gamma_M = 2,0$

TECHNICAL PARAMETERS								
Parameter	Unit	Value						
1 drameter	Onic	SM ø6	SMN ø6					
Plug diameter	d _k [mm]	6						
Hole/drill diameter	d ₀ [mm]	6						
Effective anchorage depth	h _{eff} [mm]	28						
Drilled hole depth	h₀ [mm]	40						
Drive type	[-]	PZ-2						
Sleeve material	[-]	PE-HD	PA6					
Screw material	[-]	steel with electroplated coatings or non-electrolytically applied zinc flake coatings						
European Technical Assessment	[-]	ETA-19/0156						

INSTALLATION PARAMETERS								
Plug type	Min. substrate thickness	Min. distance from edge	Min. axial distance					
	h _{min} [mm]	c _{min} [mm]	Los [mm]					
SM/SMN ø6	100	100	100					







KLIMAS Sp. z o.o. ul. W. Witosa 135/137 Kuźnica Kiedrzyńska 42-233 Mykanów tel. +48 34 377 71 00, fax. +48 34 328 01 73 Infolinia: 801 477 477, www.wkret-met.com.pl



KLIMAS

PRODUCT DATA SHEET - SMø6 and SMNø6

Anchor index electroplated coatings		Anchor sleeve				Expansion nail			t _{fix}
		h _{ef (ABCDE)}	L _k	d _k	D _k	L _w	d _w	Ds	-
		[mm]	[mm]	[mm]	[mm]	[mm]	[mm]	[mm]	[mm]
SM-06035	SMN-06035	28	35		10,5 40 45 55 65 75 85	40	- 3,9	9	7
SM-06040	SMN-06040		40			45			12
SM-06050	SMN-06050		50			55			22
SM-06060	SMN-06060		60	6		65			32
SM-06070	SMN-06070		70			75			42
SM-06080	SMN-06080		80			85			52

Anchor index zinc flake		Anchor sleeve				Expansion nail			t _{fix}
		h _{ef (ABCDE)}	L _k	d _k	D _k	Lw	dw	Ds	-
		[mm]	[mm]	[mm]	[mm]	[mm]	[mm]	[mm]	[mm]
SM-06035-D	SMN-06035-D	28	35		6 10,5	40	3,9	9	7
SM-06040-D	SMN-06040-D		40			45			12
SM-06050-D	SMN-06050-D		50			55			22
SM-06060-D	SMN-06060-D		60	ь		65			32
SM-06070-D	SMN-06070-D		70			75			42
SM-06080-D	SMN-06080-D		80			85			52

Section 4. REMARKS

- 1. All previous versions of this Product Data Sheet shall cease to be valid
- 2. Data given in this Product Data Sheet is in accordance with current knowledge and published in good faith. KLIMAS Sp. z o.o. is not responsible for correctness and quality of the fixing if recommendations regarding method of use and installation are not followed.